The Renewable Solutions Provider

# Making a World of Difference

Air Conditioning



Air Conditioning | Heating Ventilation | Controls





### The need for air conditioning

Today's commercial buildings are increasingly air tight and filled with heat generating office equipment and lighting, which presents a problem for anyone trying to maintain a stable and comfortable internal environment. With buildings accounting for around half of all UK greenhouse emissions, legislation is demanding higher standards of air quality and increased energy efficiency.

To reduce the impact of the built environment the challenge is to find cooling, heating and ventilation solutions that match energy efficiency with complete flexibility of design and control.

Our innovative and pioneering air conditioning systems offer more than double the efficiency levels of 10-15 year old systems and can also be far more efficient than traditional methods of cooling and heating buildings, resulting in reduced running costs and lower carbon emissions.

Todays systems can simultaneously heat and cool different spaces to balance energy use across a building and sanitary hot water can even be supplied from the same system.

### The name Mitsubishi is synonymous with excellence

Founded in 1921, Mitsubishi Electric is now a global, market leading environmental technologies manufacturer. In the UK, the Living Environmental Systems Division provides pioneering solutions that cool, heat, ventilate and control our buildings in some of the most energy efficient ways possible.

We believe that global climate challenges need local solutions. Our aim is to help individuals and businesses reduce the energy consumption of their buildings and their running costs.

Providing accurate and controlled comfort all year round, our air conditioning range can work on their own or in conjunction with hybrid systems. Whatever the requirement we offer a solution that matches the needs to almost any building.

At Mitsubishi Electric we have evolved and today we offer advanced environmental systems that really can **make a** world of difference.



# Legislation - solutions that answer the need for energy efficiency

In line with Government targets, changes to building regulations have been introduced to improve energy efficiency and reduce carbon emissions.

#### Part L

Through Part L, the Government aims to reduce  $CO_2$  emissions from new commercial buildings by an average of 25% when compared against the 2006 standards.


The next iteration due to start April 2014 demands a further 9% reduction in  $CO_2$  emissions in non-domestic buildings from 2010 levels.

This means that energy consumption has to be reduced as much as possible by reducing the heat lost from a building, thus making it more air tight and improving levels of insulation.

This in turn places increasing importance on the way air conditioning systems are designed, selected, installed and maintained with the key requirement for energy efficiency to help meet carbon reduction targets.

Mitsubishi Electric's advanced range of heat pump air conditioning units can transfer heat around a building to balance cooling and heating loads. Systems can also be added to reuse wasted heat for hot water supply, thereby removing the need for direct fossil fuel use on site that typically results in higher direct emission levels.





#### Part F

Part F of the Building Regulations focuses primarily on mechanical ventilation systems and indoor air quality. It covers all aspects of specifying and designing a mechanical ventilation system, giving guidance on installation, commissioning, operation and maintenance.

Minimum ventilation rates are advised within the document for non-domestic buildings with an air supply rate of 10 litres / second / per person being advised as a minimum for offices. Our mechanical ventilation with heat recovery units can help reduce overheating in buildings and decrease both cooling and heating loads.

#### Air Conditioning Inspections

The Energy Performance of Buildings Directive (EPBD) also requires commercial air conditioning systems to be independently assessed in detail.

The aim of the inspection is to provide building owners and managers with information on the efficiency of the air conditioning systems in their occupied buildings, as well as advise on how the performance of these systems could be improved.

#### The London Plan

In July 2011, the Mayor of London published The London Plan - an overall strategic plan for the UK's capital city.

The London Plan covers a broad range of important issues including transport, economics and the environment. London's response to climate change highlights air conditioning and overheating in buildings coupled with the effective use of mechanical ventilation systems.

Focussing on new build projects, the aim is to achieve an overall reduction in London's  $CO_2$  emissions of 60% below 1990 levels by 2025. All London boroughs are expected to play their parts in achieving this goal. The plan sets carbon emission targets for new buildings which are expressed as improvements over the current Building Regulations.

These target reductions will be raised each year up to 2019 when new commercial buildings will have to be zero carbon.

### CRC Energy Efficiency Scheme

The CRC (Carbon Reduction Commitment) Energy Efficiency Scheme is the UK's mandatory scheme to improve energy efficiency and cut  $CO_2$  emissions in large public and private sector organisations. Those who fall within the scheme must reduce their emissions year on year and effective control of how these buildings are heated, ventilated and, where necessary, cooled, can significantly help achieve these reductions.

### Carbon reduction targets for commercial buildings

#### Year Improvement on 2006 Building Regulations

| 2010 - 2013  | 25%                                     |
|--------------|---|
| 2014 - 2016  | 31.5%*1                                 |
| 2016 - 2019  | As per Building Regulation requirements |
| 2019 Onwards | Zero carbon                             |

<sup>\*1</sup> Based on 9% reduction required from the latest announcement.

### Effecting change in how we cool, heat and ventilate our buildings

It is no longer right to supply more and more equipment to a leaky building. What is far more important is ensuring that we all work together to do the right thing. This means reducing the need for energy consumption in the first place, using energy as efficiently as possible with reduced equipment and loads, to finally supplying energy from zero or low carbon technologies.

At Mitsubishi Electric, we're aware of our ability to influence and improve how energy is used in the built environment. Our business objective is to engage all key players and to move towards viable lower carbon solutions.

As a manufacturer of energy-consuming equipment, we realise the important role that our products can play in keeping running costs and energy use to a minimum. We also understand how cooling, heating, ventilation and controls equipment interacts within a building and requires collaboration throughout its entire lifespan.

This is why we have developed two avenues to extend this collaboration, through integration within EDSL Tas building simulation software and providing Building Information Modelling (BIM) Revit files. The right equipment needs to be correctly sized and specified for use in appropriate buildings, optimised to perform to the highest standards and controlled and monitored throughout its working life to ensure maximum efficiency and minimum emissions.

We developed our Green Gateway philosophy to illustrate the importance of every stage of a product's life, from pre-purchase, design and specification, through installation, commissioning and maintenance, to end of life disposal. From responsible and sustainable manufacturing, right through to our comprehensive and free recycling programme, we are committed to ensuring that our products deliver the most energy efficient performance whilst minimising the impact on our environment.





# The benefits of our air conditioning

As market leaders, we pride ourselves in providing high performance and competitive systems with low running costs.

By utilising heat pump technology our air conditioning units not only provide cooling, but also heating and often sanitary hot water. Heat pump technology requires only a small amount of electricity to harvest, upgrade and move heat from one location to another and providing heating and hot water as part of an integrated air conditioning system is far more efficient than traditional heating methods such as gas.

#### Outstanding benefits

- Efficient and extensive product range ideal for a variety of buildings, from small retail outlets, up to vast multi-storey office complexes
- Air conditioning units which can upgrade 'free' energy from a range of natural sources including air, ground and water
- Our pioneering technology has led the way over the last decade with advances in energy efficiency through inverter technology, refrigerant and compressor design and control solutions
- We measure and report true seasonal efficiency to provide accurate performance data
- Dedicated Partner Programme
- Reliable technical support at every step of the way





# Ideal products that make a world of difference

There are two main types of air conditioning systems; Split-Systems which include the M Series and Mr Slim series, and Variable Refrigerant Flow (VRF) Systems which incorporate the City Multi range.



### Split-Systems

Split-Systems are smaller and typically consist of one outdoor unit running up to eight indoor units, making them ideal for small to medium sized applications such as retail units and small offices.

Our **M Series range** is designed to cool or heat small spaces whilst providing a versatile, yet affordable air conditioning solution. The M Series is quick to install and includes one of the quietest units on the market.

Indoor units are available in a one to one combination and on Multi-Split MXZ systems, up to 8 indoor units can be connected to one outdoor unit.

Whether it is wall mounted, floor standing, ducted, ceiling cassette or ceiling suspended, we offer the perfect flexible solution for small to medium sized businesses.





The **Mr Slim range** is suitable for cooling or heating a wide variety of premises such as offices or retail outlets. Combine the high levels of efficiency with the complete versatility that this range has to offer and the possibilities are virtually endless. The range offers Standard Inverter models, top of the range Power Inverter models and Mitsubishi Electric's Zubadan systems to provide optimum performance at low ambient temperatures.

A range of capacities are available which can combine with a huge variety of indoor units including floor standing, wall mounted, ducted, ceiling cassette or ceiling suspended.

### **VRF Systems**

VRF Systems can run numerous indoor units connected to one outdoor unit, making them suitable for medium to large buildings that demand high performance with optimum efficiency.

Our **City Multi VRF Systems** offer both heat pump and heat recovery technology. Heat pump systems deliver cooling or heating to a space, whereas heat recovery systems can simultaneously provide cooling and heating at the same time via separate indoor units, moving energy around a building for maximum efficiency.

The City Multi Y Series offers a simple and flexible solution where there is a demand for a changeover capability between heating and cooling for all indoor units, helping to ensure a constant and comfortable indoor climate. The City Multi R2 heat recovery system can provide simultaneous heating and cooling through only two pipes rather than the conventional three which are traditionally used on heat recovery systems, typically reducing installation time and material costs. Recovered energy can not only be moved around rooms within a building but can also be upgraded to heat water for sanitary use.

By transferring wasted heat in this way, substantial savings can be made on annual running costs and  $CO_2$  emissions. With a range of over 80 indoor units of varying capacity including floor standing, ducted, ceiling cassettes, ceiling suspended and wall mounted types, up to 50 indoor units can be connected to one City Multi outdoor unit.

#### The importance of seasonal efficiency

Widely accepted by the industry, COP's (Coefficient of Performance) and EER's (Energy Efficiency Ratings) give a good indication of system performance, but in reality they simply do not give the full story of how a product will operate at different seasonal temperatures.

Seasonal Efficiency, or SCOP and SEER take into account the efficiency at varying temperatures and partial loads throughout the year highlighting the huge benefit of Mitsubishi Electric's technology.

#### The Ecodesign Directive (ErP)

Air conditioning is regarded as a significant user of energy in buildings across the EU. Driving the visibility of seasonal efficiency, the Ecodesign Directive is focusing on air conditioning <12kW in a bid to reduce overall energy consumption, and to accelerate market transformation to more energy efficient products.

The Ecodesign Directive is now considering air conditioning >12kW, which will use minimum seasonal performance, maximum standby power and maximum sound levels for measuring and rating units. Current plans are to introduce this from 2015 with a view to improve seasonal efficiency. For further information visit the following website: mitsubishielectric.eu/erp

# Adding further energy efficiency to a building

#### Ventilation

From ancillary products to added-value services, Mitsubishi Electric has an array of energy efficient solutions to enhance your building's energy use and running costs. Finding ways to supply fresh air to a building in an energy efficient way is increasingly important and this is where the advanced range of Lossnay mechanical ventilation with heat recovery systems can really make a difference.

Developed and refined over the past 35 years, the Lossnay system has perfected mechanical ventilation with the recovery of heat energy that would have otherwise been wasted. The units help to reduce overall energy costs by extracting stale air and then recovering the heating or cooling energy to either warm or cool incoming fresh air. Utilising recoverable energy, Lossnay is able to save up to 30%\*2 on capital outlay by reducing the cooling and heating load in occupied space. This system can also be integrated with both Mr Slim splits and City Multi VRF air conditioning systems.

### 'Heating Only' solutions

With legislation changing and increasing pressure to replace traditional heating systems with renewable sources of heat, the industry needs to be able to provide a wide range of innovative solutions.

Building on a comprehensive range of heating products, Mr Slim splits and City Multi VRF 'Heating Only' units offer a cost effective and efficient solution designed to combat challenging legislation and the need to reduce carbon emissions and running costs. Designed to deliver heat via the air, our full range of air conditioning products can also be adapted with the use of intelligent controls to run as Heating Only products.





\*2 Calculated from the Lossnay Selection Software.





### Sanitary hot water

Mitsubishi Electric's heat pump boiler can be added to a heat recovery VRF System to utilise waste heat. The system upgrades this to heat sanitary hot water for bathrooms, showers or kitchens.

### **HVRF**

Our unique HVRF (Hybrid VRF) system is the modern alternative to traditional methods of heating and cooling, offering unmatched performance and simultaneous cooling and heating with heat recovery.

HVRF uses advanced refrigerant technology between the outdoor unit and the Hybrid Branch Controller (HBC). Energy is then transferred around the building using a pair of water pipes per fan coil that can supply hot or cold water. This significantly reduces refrigerant levels in occupied spaces, saves on resources required for installation and provides a more comfortable environment.

### Heat pump air curtains

Air curtains are designed to allow open door trading in retail, hotel and leisure outlets by providing uninterrupted access for passing trade. They can provide significant energy savings, as they prevent conditioned air escaping from the building.

Mitsubishi Electric has partnered with Thermoscreens to offer carbon savings, easy installation and lower noise levels, through our range of heat pump air curtains. Rather than deriving warm air from conventional sources such as direct electric heating or low, medium or high pressure hot water, air curtains can be linked to VRF or Split heat pump air conditioning units, which significantly reduces the energy used.

### The Enhanced Capital Allowance Scheme (ECA)



ECA is a Government tax incentive for businesses to invest in specific energy efficient technologies, such as ours.

Under the scheme, all businesses liable for UK corporation tax are able to claim an Enhanced Capital Allowance on any qualifying expenditure, meaning businesses can offset the full cost of specific technologies against taxable profits of the period of the investment. Investment in new and unused plant and machinery qualify.

The scheme is managed by the Carbon Trust, who support businesses keen to save energy and reduce carbon emissions, through the use of energy efficient equipment and low carbon technologies. The trust has developed a criteria which targets the top 20% of highest performing heat pumps across the industry.

Mitsubishi Electric has developed a range of highly efficient systems which successfully qualify for ECA and are registered on the Energy Technology List.

For further information please visit the following website: eca.gov.uk and click on Mitsubishi Electric in the heat pump category.











### Solutions that address the ban on R22 refrigerant



From the end of 2014 it will be illegal to use R22 refrigerant\*3 to service and maintain air conditioning, yet there are estimated to be around 750,000\*4 systems still in use that rely on R22.

Many of these building operators remain unaware that whilst their air conditioning will not be illegal to run, it may need immediate replacement if it requires maintenance involving any degassing of the system. Mitsubishi Electric is urging everyone involved to plan now on how they will handle the R22 issue.

The continual rise in energy costs also means everyone involved in the built environment is focusing on energy use and consumption and this is where modern equipment can really help to support replacement.

Mitsubishi Electric's 'The Case for Replace' is full of key facts and viable solutions to help businesses adopt a sensible approach to the replacement of old air conditioning equipment using the Review, Replace, Recycle ethos. Our specially designed Audit Tool software allows existing and new systems to be compared to discover the potential benefits of replacement or upgrade. Looking at the differences in the efficiency of the equipment, the software calculates annual running costs, CO<sub>2</sub> emissions, spare parts and labour costs.

Many of our product ranges also incorporate our unique 'Replace Technology' which allows the upgrade of systems using existing pipe work, without the need to apply any special cleaning machines.

For further information please visit the following website: replace.mitsubishielectric.co.uk

<sup>\*3</sup> The EC Ozone Regulation (No. 1005/2009) was introduced to control and phase out the remaining uses of all Ozone Depleting Substances (ODS) such as R22 refrigerant. This has led to a total ban on its use for service and maintenance by the start of the year 2015. ODS can result in greater UV radiation reaching the earth's surface which is harmful for humans, animals and plants, leading to increases in skin cancer, cataracts and a reduction in food crop yields. Modern alternatives such as HFC's, which include R410A, do not have the same ozone depleting potential (ODP).

<sup>\*4</sup> Mitsubishi Electric's estimate in 2012.

## Whatever you do, take full control

Good controls will benefit any application, large or small but with the huge choice of control systems available, careful consideration needs to be given to identify the correct control solution for each individual situation.

More flexible, intelligence based operation is increasingly demanded by customers, required by legislation and central to a solution's design. The enhanced capabilities that modern units offer to control cooling and heating systems and to anticipate, monitor and report their performance, provides massive opportunities to reduce energy use and running costs.

Local and central controllers offer a comprehensive range of functions and energy saving features such as set point limitation, detailed scheduling and night setback. These provide full flexibility of use, increased comfort and can dramatically reduce running costs and  ${\rm CO}_2$  emissions.

The controls will also highlight any errors or problems occurring within the equipment to assist a maintenance engineer. Central controllers offer user-friendly features such as Internet access and control, visible floor plans and remote monitoring, making it easier to get the most out of the system.

Mitsubishi Electric offers a versatile range of control products to complement both Split and VRF Systems





#### Control, Monitor, Report

Improving the control, monitoring, and data reporting of our cooling, heating and ventilation equipment is perhaps the single most impactful enhancement we can make. With today's increasingly predictive systems, the benefits are easy to achieve too.

Historically, the capital costs of equipment and installation drove purchasing decisions with few giving much thought to running costs. Now though, "fit and forget" is no longer an option if we are to deliver greener, more energy efficient and more economical buildings. Monitoring and reporting capabilities are also increasingly requested by customers with major energy needs and required by legislation and building regulations. Variables such as user habits, energy consumption patterns and outside temperature can now be used to inform system management and control.

Delivering the right information to the right people at the right time helps to speed-up interventions and to reduce undue energy use.

Based on predictive algorithms, interventions can even be made automatically to ensure optimum performance

is maintained at all times.











### Case Study Office

### Replace technology lowers office running costs by 22%

The Logic Group, based in Hampshire, specialises in the secure management of information and transactions across Europe.

Its offices, owned by the Advantage Property Income Trust Limited and managed on their behalf by London-based Valad Europe, are located on two sites in Fleet, Hampshire and these have been running R22 refrigerant air conditioning systems since their installation in 1998.

With the impending ban on R22 refrigerant, increasing levels of maintenance, and reduced system performance leading to higher energy costs, Valad was keen to upgrade the property's ageing systems. City Multi YJM Replace units were selected as the most cost effective way of replacing the existing R22 air conditioning with efficient R410A units.



#### Nigel Gray

Valad Europe's Head of UK Asset Management

The Replace technology meant that all existing power cables could be re-used along with the pipework which only required minor modifications for the new connections needed for additional indoor units. This helped cut down on installation time and disruption whilst also saving on the amount of new materials required.

During normal operation the replacement units regulate the pressure of the new R410A refrigerant, which negates the need for new pipework and offers significant savings on cost and time.



AG150 touch screen centralised controllers were added to maximise energy efficiency, decrease energy usage and minimise running costs.

The introduction of fresh air to the offices via a low pressure hot water Air Handling Unit provides improved air quality and a more comfortable environment, whilst occupants also benefit from replacement indoor units that are quieter than previous models.

Following the upgrade, the energy consumption for one of the office buildings dropped by 22% and the other building which included adding significantly more equipment for a changed and upgraded application, had an annual reduction of 7% energy consumption.

The total estate saved 120,225kWh over one year (or £15,630) significantly reducing their  $CO_2$  output by 65.5 tonnes

### Case Study Retail

### Shoppers benefit from heat recovery technology

When The Co-operative's food store in Dagenham needed to refurbish its cooling and heating system, the project presented the company with a few challenges.

The convenience store does not have a main gas supply and the old heating system was made up of an assortment of equipment including electrical and oil fuelled heaters. These were extremely inefficient and costly to run, and left some areas of the store cold whilst overheating others.

In keeping with The Co-operative's environmental ethos we wanted a new system that would reduce the store's energy use and its CO<sub>2</sub> output whilst providing our customers and staff with a comfortable shopping environment. Any work involved had to be carried out quickly and quietly and create the least possible disruption to our trading.

Nick Cairns,

The Co-operative's Regional Energy and Environment Manager

The solution was a system linking the PWFY heat pump boiler to a City Multi VRF R2 heat recovery system to provide both cooling and heating and sanitary hot water to the premises.

The space-saving R2 units were fitted outside the building and linked to indoor ceiling cassettes to ensure an even and pleasant temperature throughout the store.

Linking the air conditioning with the PWFY boiler makes the most effective use of any excess heat from the air conditioning and can achieve a flow temperature of 70°C, reducing energy usage and costs for the store. Pre-piped water connections to flow and return headers also help to make installation guick and easy, whatever the application.

Before installing the new system the Dagenham store was using 306,989kWh of energy a year at a cost of £33,769, plus a further £3.5K spend on oil.

The new system uses just 267,677kWh per annum at a cost of £29,444, which means The Co-Operative is using **39,312kWh** less energy providing them with a saving of £7,825 over previous bills.





Case Study Hotel

### Premium comfort for busy cosmopolitan hotel

London Kings Cross St. Pancras Premier Inn is a busy hotel hosting an eclectic mix of tourists and business clients from all over the world. On site is a bar, six meeting rooms, a pub, a restaurant and 276 bedrooms.

Guest comfort is the top priority for any good hotel and one of the biggest reasons guests return, so getting it right is vital. Premier Inn goes one step further and offers a money back guarantee to guests who have a legitimate complaint about any aspect of their stay, so the company is focused on offering the best possible conditions and customer service.

A comfortable room temperature is an essential part of their customer care package, but when you play host to people from all over the globe, one fixed temperature simply doesn't do the job. To achieve the optimum comfort for every guest, whatever their usual climate, Premier Inn has installed a high efficiency, heat recovery City Multi system. This is able to respond to the changing requirements for cooling and heating in the most energy efficient way possible.

The system is operated by the unique centralised controller, Melcotel™, which has been specifically designed for use in the hotel sector. The controller works with or without a key card, so whenever a room is activated the system switches to a temperature pre-set by the hotel which can be altered according to their requirements.

A sensor fitted to the controller monitors the temperature in unoccupied rooms and if it rises above or falls below a set range, the unit activates to either cool or heat the room. Keeping the room temperature at a constant level allows guests to achieve their desired temperature in a much faster time.

Windows can also be connected to the system so if a guest opens a window in the bedroom the system automatically switches off to save energy.

For us the system offers reduced energy usage, lower running costs, and a decrease in carbon emissions, without compromising a guest's comfort.

#### Mitesh Panikker

Property Supply Chain Manager for Whitbread Hotels & Restaurants, owners of the Premier Inn brand





### Case Study Education

### Energy efficient, low carbon technology helps achieve 'Very Good' BREEAM rating for new school

When Warrington Borough Council decided to develop a new urban village, it wanted an innovative, ultra-modern primary school building at its heart that was able to demonstrate the council's commitment to sustainable living.

Key to the £4.3 million building project was a low-impact design which used advanced, renewable, energy efficient equipment to keep the school environment fresh and comfortable for both staff and pupils.

The Council's vision also called for a state-of-the-art building that would be fit for purpose for many years to come and central to this was the requirement for a building that could achieve an energy efficient BREEAM rating of 'Very Good'. BREEAM promotes low impact design and minimising a building's energy demands with the use of energy efficient, low carbon technologies.

Fresh air is supplied to the Lossnay mechanical heat recovery ventilation and Ecodan CAHV air source heat pump boilers provide the school's hot water and heating.

Mr Slim air conditioning units are used to deliver efficient cooling and heating to heat spots around the building including the general offices, the staff room, head's office and server room. Built with the support of the local education department, the new school has a gross floor area of 2,219m<sup>2</sup> and includes 14 classrooms.

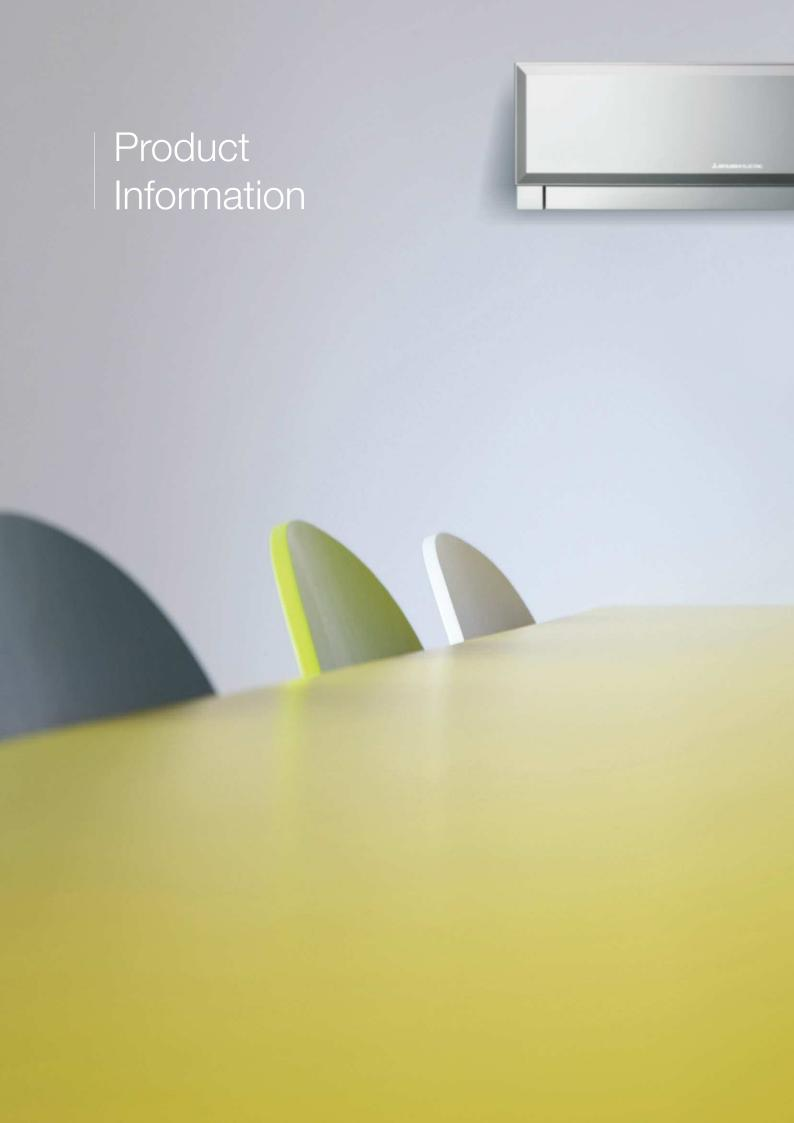
These are now home to the 420 staff and pupils who attend the newly created Chapelford Village Primary School having relocated to the new building from an aging facility nearby known as Sycamore Lane Primary.

Mr Slim is one of Britain's best-selling air conditioning split systems offering complete versatility which makes it suitable for a huge variety of applications.

The decision to place the school at the heart of its new Chapelford Urban Village in Warrington, has enabled the local authority to develop a state-of-the-art facility which will not only enhance pupils' learning experience, but will also provide cost effective, low carbon community facilities for the surrounding area.







### **Product Information**

**M** Series

### M Series Range

Designed to cool or heat small to medium sized applications, the M Series splits range provides a versatile, yet affordable air conditioning solution.

Quiet and quick to install, this attractive range offers the perfect way to ensure a comfortable environment with the minimum of disruption.



### Wall Mount Systems

- Cost effective Classic Inverter series
- Inverter series designed to suit popular demand
- Stylish Zen indoor series in black, silver or white
- Top of the range High COP Inverter series


















### Floor Mount Systems

- Extremely versatile
- Designed for wall installation at floor level
- Compact design makes installation easy
- 3 models available including 2.5kW-15.8kW

### Multi-Split Systems

- Between 2-8 indoor unit connections from1 outdoor unit
- M Series or Mr Slim cassette, ducted, floor, ceiling or wall mounted indoor units
- 8 models available including 5kW-15.5kW



### Product Information M Series

### Mseries

| Indoor<br>Model | Range                   |       | 2.0kW*5 | 2.5kW | 3.5kW | 5.0kW | 6.0kW | 7.1kW |
|-----------------|-------------------------|-------|---------|-------|-------|-------|-------|-------|
| Wall<br>Mount   | Classic<br>MSZ-HJ       | -     |         |       |       |       |       |       |
|                 | Inverter<br>MSZ-SF      | le re |         |       |       |       |       |       |
|                 | Inverter<br>MSZ-GF      |       |         |       |       |       |       |       |
|                 | Stylish Zen<br>MSZ-EF*6 |       |         |       |       |       |       |       |
|                 | High COP<br>MSZ-FH      | 1 1 2 |         |       |       |       |       |       |
| Floor<br>Mount  | Inverter<br>MFZ-KA      |       |         |       |       |       |       |       |

| Outdoor<br>Model | Range       |     | Indoor Units | 5.3kW | 5.4kW |
|------------------|-------------|-----|--------------|-------|-------|
| Multi-<br>splits | MXZ-2D53    | A   | 2            |       |       |
|                  | MXZ-3D54    | ė i | 2-3          |       |       |
|                  | MXZ-4D72    | i i | 2-4          |       |       |
|                  | MXZ-4D83    | i i | 2-4          |       |       |
|                  | MXZ-5D102   | 6   | 2-5          |       |       |
|                  | MXZ-6C122   |     | 2-6          |       |       |
|                  | MXZ-8B140*7 |     | 2-8          |       |       |
|                  | MXZ-8B160*7 |     | 2-8          |       |       |

<sup>\*7</sup> A branch box is required for these models.





| 7.1kW | 8.3kW | 10.2kW | 12.2kW | 14.0kW | 15.5kW |
|-------|-------|--------|--------|--------|--------|
|       |       |        |        |        |        |
|       |       |        |        |        |        |
|       |       |        |        |        |        |
|       |       |        |        |        |        |
|       |       |        |        |        |        |
|       |       |        |        |        |        |
|       |       |        |        |        |        |
|       |       |        |        |        |        |
|       |       |        |        |        |        |

### Product Information Mr Slim

### Mr Slim Range

Suitable to cool or heat a huge variety of applications such as offices and retail units, the Mr Slim range is one of Britain's best selling air conditioning split-systems. Combine the efficiency with the complete versatility that this range has to offer and the possibilities are virtually infinite.









#### Power Inverter

- Top of the range Power Inverter technology optimised for high seasonal efficiencies
- Available in single and three phase outdoor units
- 9 models available from 3.5kW-22kW
- Available with four way blow cassettes, ducted, floor, wall or ceiling mounted indoor units



#### Standard Inverter

- High quality cost effective Standard Inverter
- Available in single and three phase outdoor units
- S Series models from 2.5kW-7kW available with four way blow cassettes, ducted or ceiling mounted indoor units
- Standard Inverter models from 10kW-22kW available with four way blow cassettes, ducted, floor, wall or ceiling mounted indoor units













### Zubadan Inverter

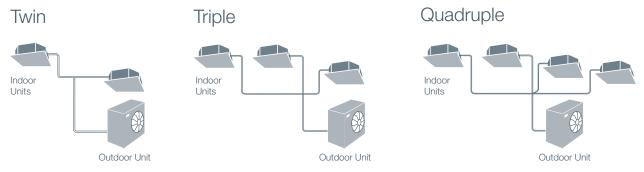
- Optimal performance at low ambient temperature conditions
- Quicker defrost and improved start up in heating\*8
- Available in single and three phase outdoor units
- 3 models available from 7kW-12.5kW
- Available with four way blow cassettes, wall or ceiling mounted indoor units



### Twin, Triple and Quad Combinations

The multi-split system is an ideal option for open plan spaces in medium sized premises such as offices or shops, where two, three or four units are required from one outdoor unit.





\*8 Will work effectively even when the outdoor ambient air temperature is -25°C. At -20°C, max heating capacity is achieved in about 20 mins.

### Product Information Mr Slim

### Mr.SLIM...

| Indoor<br>Model | Range                                       |           | 2.5kW | 3.5kW | 5.0kW |
|-----------------|---|-----------|-------|-------|-------|
| Cassette        | 4-Way Blow<br>PLA-(Z)RP                     |           |       | •     | ٠     |
|                 | 4-Way Blow<br>Small<br>SLZ-KA<br>600x600    |           | -     |       | -     |
| Wall            | Wall<br>Mounted<br>PKA-RP                   | I learner |       |       | •     |
| Ducted          | Slim Ceiling<br>Concealed<br>SEZ-KD         |           |       |       | •     |
|                 | Ceiling<br>Concealed<br>PEA(D)-RP           |           |       |       | •     |
|                 | Ceiling<br>Concealed<br>PEA-RP              |           |       |       |       |
| Ceiling         | Ceiling<br>Suspended<br>PCA-RP              | No.       |       |       |       |
|                 | Stainless<br>Ceiling<br>Suspended<br>PCA-RP |           |       |       |       |
| Floor           | Floor<br>Standing<br>PSA-RP                 |           |       |       |       |
| Air Curtain     | Air Curtain<br>HP DX*9                      |           |       |       |       |

<sup>\*9</sup> Available as recessed or exposed versions.

| 6.0kW | 7.1kW | 10.0kW | 12.5kW | 14.0kW | 19.0kW | 22.0kW | 38.0kW | 44.0kW |
|-------|-------|--------|--------|--------|--------|--------|--------|--------|
| •     |       | •      |        | •      |        |        |        |        |
|       |       |        |        |        |        |        |        |        |
| •     |       | •      |        |        |        |        |        |        |
|       |       |        |        |        |        |        |        |        |
| •     |       | •      |        | •      |        |        |        |        |
|       |       |        |        |        |        |        |        |        |
| •     |       | •      |        |        |        |        |        |        |
|       |       |        |        |        |        |        |        |        |
|       |       |        |        |        |        |        |        |        |
|       |       |        |        |        |        |        |        |        |

### Air Conditioning City Multi

### Product Information City Multi

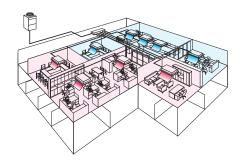
### City Multi Range

The City Multi range is Mitsubishi Electric's answer to large scale VRF (Variable Refrigerant Flow) applications. The technology of City Multi is second to none and offers excellent seasonal energy efficiency, low running costs and reduced CO<sub>2</sub> emissions.



### Air Cooled

- Wide range of heat pump options
- 2 pipe heat recovery through branch controller
- Available in standard low footprint, or high efficiency variants
- Specific models designed to replace any R22 VRF systems and utilise existing piping, wiring and power
- Zubadan systems available for best heating performance at low ambient



#### Water Cooled

- Available in heat pump and heat recovery
- Applicable to standard water systems or ground source systems
- Small, quiet condensors situated indoors
- Offers double heat recovery through refrigerant and water circuit







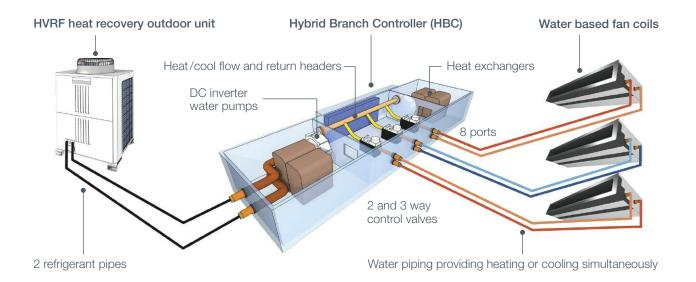


#### Close Control

- Specially designed high sensible cooling solution
- Inverter driven with high efficiencies
- Close control of temperature ±1°C
- Quick recovery after power failure and back up and rotate
- Connectable to air or water cooled VRF heat pump systems

#### **HVRF**

Set to rival traditional cooling and heating, the new HVRF system delivers optimum comfort and efficiency, using an innovative combination of unique 2-pipe technology and water to provide simultaneous heating and cooling with heat recovery.



### Product Information City Multi

### CITYMULTI

| Model                    | Range                                  |           | 11kW | 14kW | 16kW | 22kW | 28kW | 34kW | 40kW | 45kW | 50kW |
|--------------------------|--|-----------|------|------|------|------|------|------|------|------|------|
| Air<br>Cooled<br>Units   | Heat<br>Pump<br>Standard               | 6         |      |      |      |      |      |      |      |      |      |
|                          | Heat<br>Pump<br>Standard               |           |      |      |      |      |      |      |      |      |      |
|                          | Heat<br>Pump<br>High<br>Efficiency     |           |      |      |      |      |      |      |      |      |      |
|                          | Heat<br>Recovery<br>Standard           |           |      |      |      |      |      |      |      |      |      |
|                          | Heat<br>Recovery<br>High<br>Efficiency |           |      |      |      |      |      |      |      |      |      |
|                          | Heat<br>Pump<br>Replace                |           |      |      |      |      |      |      |      |      |      |
|                          | Heat<br>Recovery<br>Replace            | MATTER CI |      |      |      |      |      |      |      |      |      |
|                          | Heat<br>Pump<br>Zubadan                |           |      |      |      |      |      |      |      |      |      |
|                          | Heat<br>Recovery<br>HVRF               |           |      |      |      |      |      |      |      |      |      |
| Water<br>Cooled<br>Units | Heat<br>Pump                           |           |      |      |      |      |      |      |      |      |      |
|                          | Heat<br>Recovery                       |           |      |      |      |      |      |      |      |      |      |

| 56kW | 63kW | 69kW | 73kW | 80kW | 85kW | 90kW | 96kW | 101kW | 108kW | 113kW | 118kW | 124kW | 130kW | 136kW | 140kW |
|------|------|------|------|------|------|------|------|-------|-------|-------|-------|-------|-------|-------|-------|
|      |      |      |      |      |      |      |      |       |       |       |       |       |       |       |       |
|      |      |      |      |      |      |      |      |       |       |       |       |       |       |       |       |
|      |      |      |      |      |      |      |      |       |       |       |       |       |       |       |       |
|      |      |      |      |      |      |      |      |       |       |       |       |       |       |       |       |
|      |      |      |      |      |      |      |      |       |       |       |       |       |       |       |       |
|      |      |      |      |      |      |      |      |       |       |       |       |       |       |       |       |
|      |      |      |      |      |      |      |      |       |       |       |       |       |       |       |       |
|      |      |      |      |      |      |      |      |       |       |       |       |       |       |       |       |
|      |      |      |      |      |      |      |      |       |       |       |       |       |       |       |       |
|      |      |      |      |      |      |      |      |       |       |       |       |       |       |       |       |
|      |      |      |      |      |      |      |      |       |       |       |       |       |       |       |       |

### Product Information City Multi

### CITYMULTI

| Indoor<br>Model | Range                          |   | 1.7kW | 2.2kW | 2.8kW | 3.6kW |
|-----------------|--------------------------------|---|-------|-------|-------|-------|
| Cassette        |                                |   |       |       |       |       |
|                 | 4-Way Blow<br>Small<br>600x600 |   |       |       |       |       |
|                 | 2-Way Blow                     |   |       |       |       |       |
|                 | 1-Way Blow                     |   |       |       |       |       |
| Ducted          | Slim Ceiling                   |   |       |       |       |       |
|                 | Ceiling<br>Concealed           |   |       |       |       |       |
|                 | High Static<br>Ceiling         |   |       |       |       |       |
|                 |                                |   |       |       |       |       |
| Ceiling         | Ceiling<br>Suspended           |   |       |       |       |       |
| Wall            | Wall Mounted                   | - |       |       |       |       |
|                 |                                |   |       |       |       |       |
|                 |                                |   |       |       |       |       |
| Floor           | Floor Standing<br>Ducted*10    |   |       |       |       |       |
|                 | Floor Standing<br>Chassis      |   |       |       |       |       |
|                 | Floor Standing                 |   |       |       |       |       |
| Fresh Air       |                                |   |       |       |       |       |
| Water<br>Heater | Heat Pump Boiler               |   |       |       |       |       |
| Air<br>Curtain  | Air Curtain HP*11              |   |       |       |       |       |

<sup>\*10</sup> Available with or without static pressure. \*11 Available as recessed or exposed versions.

#### **HVRF Indoor Units**

| Model  | Range                         | 1.7kW | 2.2kW | 2.8kW | 3.6kW | 4.5kW | 5.6kW |
|--------|-------------------------------|-------|-------|-------|-------|-------|-------|
| Ducted | Slim Ceiling                  |       |       |       |       |       |       |
|        | Ceiling<br>Concealed          |       |       |       |       |       |       |
| Floor  | Floor Standing<br>High Static |       |       |       |       |       |       |

Note: HVRF system can only be configured with HVRF outdoor and indoor units.

| 4.5kW  | 5.6kW | 7.1kW | 9.0kW | 11.2kW | 14.0kW | 16.0kW | 22.4kW | 28.0kW |
|--|-------|-------|-------|--------|--------|--------|--------|--------|
|  |       |       |       |        |        |        |        |        |
|  |       |       |       |        |        |        |        |        |
|  |       |       |       |        |        |        |        |        |
|  |       |       |       |        |        |        |        |        |
|  |       |       |       |        |        |        |        |        |
|  |       |       |       |        |        |        |        |        |
|  |       |       |       |        |        |        |        |        |
|  |       |       |       |        |        |        |        |        |
|  |       |       |       |        |        |        |        |        |
|  |       |       |       |        |        |        |        |        |
|  |       |       |       |        |        |        |        |        |
|  |       |       |       |        |        |        |        |        |
|  |       |       |       |        |        |        |        |        |
|  |       |       |       |        |        |        |        |        |
|  |       |       |       |        |        |        |        |        |
|  |       |       |       |        |        |        |        |        |
|  |       |       |       |        |        |        |        |        |
| and the second s |       |       |       |        |        |        |        |        |

# Model Range 28kW 56kW Close Control PFD-P250 PFD-P500

### Partner Programme



Designed to raise industry standards, Mitsubishi Electric's Partner Programme assures end users of a consistently high level of installation and after sales service that supports our systems.

Established since 2005, our Partner Programme is inclusive and open to all qualifying companies installing air conditioning. Using the world-renowned Mitsubishi Electric brand, we train, facilitate and promote all qualifying companies to help raise industry standards and improve working methods.

As the need for improved energy efficiency continues to grow, so too does the demand for the advanced solutions that we and our Partners are able to provide. Our aim is to help individuals and businesses reduce the energy consumption of their buildings and the running costs of their heating, cooling and ventilation. Our Partners play a major role in the delivery of this goal.

The Mitsubishi Electric Partner Programme is uniquely based upon an agreed set of documented standards for Installation, Commissioning and Maintenance\*12 - assuring the ultimate level of customer service and support from Mitsubishi Electric and our Partners.

In today's world however, technical standards alone are not enough. As market leaders, we feel that we must also look at the standards we adopt in the way in which we do business. We consider Health & Safety issues and Corporate Social Responsibility (CSR) policies to be just as important to the end-user. This is why that, in addition to adhering to our technical standards, our Partners are required to uphold given industry standards and to support the principles of our Green Gateway philosophy.

All Partners are reviewed on a regular basis to ensure they continue to meet the required standards that makes them eligible to be part of the Mitsubishi Electric Partner Programme.



\*12 As set out in Mitsubishi Electric's MELSmart Technical Services "Installation Commissioning & Aftercare Standards".





### MELSmart™ Technical Services

For any building's services to run efficiently and effectively, it is essential that equipment is designed correctly, specified and installed to the highest standards, into buildings that are as thermally efficient as possible.

On-going maintenance programmes also need to include effective monitoring and reporting and plans need to include a full end-of-life programme. At Mitsubishi Electric, we have developed a comprehensive range of technical services, training and backup that ensure you of the highest quality support at every step of the way.

With a technical department that's second-to-none, MELSmart offers a comprehensive range of support, from spare parts to commissioning, 24/7 telephone help desk and system design, and a team of experts that are on hand 365 days a year to support you when you need it most.

We are constantly investing in our MELSmart Technical Services department to ensure that our customers can enjoy the highest level of support possible. Our dedicated department include the following invaluable support:

- Design and build
- 24/7/365 out of hours technical helpline
- Spares department
- Warranty claims department
- On-site services
- Commissioning our air and water products
- Troubleshooting
- Maintenance and diagnostic health checks
- Free air conditioning Audit Tool service
- State of the art training



# Responsible, sustainable manufacturing





As a leading provider of environmental technologies, Mitsubishi Electric prides itself on using responsible, sustainable manufacturing processes that take energy use, efficiency and the impact on the environment very seriously.

Our production facilities are committed to sustainable business practices such as energy and resource efficiency, minimising ecological impacts and reducing greenhouse gas emissions.

In line with our aim to improve all round performance and energy efficiency throughout all our operations, we set and adhere to the highest environmental standards to protect the world in which we live.

#### Global Environmental Vision 2021

Mitsubishi Electric's Global Environmental Vision 2021 sets a goal for a lower emission future that influences all our policy decisions. For further information visit the following website: **mitsubishielectric.com/eco** 

#### Green Gateway

Green Gateway is Mitsubishi Electric Living Environmental System's commitment to the environment. It strives to instill positive changes in Mitsubishi Electric's own operations as well as seeking to influence those of its customers. For further information visit the following website: greengateway.mitsubishielectric.co.uk







Telephone: 01707 282880

MELSmart Technical Services: 0161 866 6089

Technical Help - option 1 Warranty - option 3 Training - option 6 followed by option 1

email: airconditioning@meuk.mee.com

website: airconditioning.mitsubishielectric.co.uk website: recycling.mitsubishielectric.co.uk

UNITED KINGDOM Mitsubishi Electric Europe Living Environmental Systems Division Travellers Lane, Hatfield, Hertfordshire, AL10 8XB, England General Enquiries Telephone: 01707 282880 Fax: 01707 278881

IRELAND Mitsubishi Electric Europe Westgate Business Park, Ballymount, Dublin 24, Ireland Telephone: Dublin (01) 419 8800 Fax: Dublin (01) 419 8890 International code: (003531)

Country of origin: United Kingdom – Japan – Thailand – Malaysia. @Mitsubishi Electric Europe 2013. Mitsubishi and Mitsubishi Electric are trademarks of Mitsubishi Electric Europe B.V. The company reserves the right to make any variation in technical specification to the equipment described, or to withdraw or replace products without prior notification or public announcement. Mitsubishi Electric is constantly developing and improving its products. All descriptions, illustrations, drawings and specifications in this publication present only general particulars and shall not form part of any contract. All goods are supplied subject to the Company's General Conditions of Sale, a copy of which is available on request. Third-party product and brand names may be trademarks or registered trademarks of their respective owners.

Printed in October 2013 SAP No. 270976















